NO. 201 — HONEYCOMB 5/8" — 50% open

<<u>− 5″</u> -

3″ 16

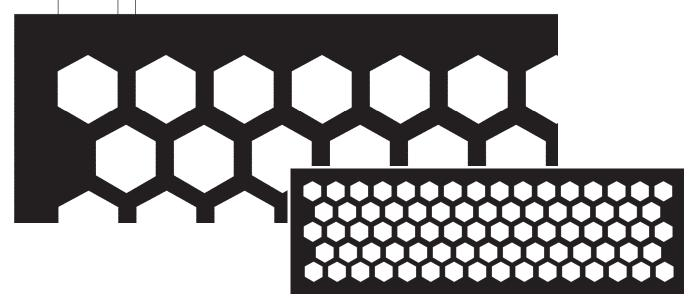
> 3″ 16

MATERIALS – Aluminum, Brass, Copper, Bronze, Steel, Stainless Steel

FINISHES – Mirror Polish, Satin (brushed), Statuary Bronze, Chrome, Antique Brass, Paint, Nickel, Gunmetal. Other custom finishes available.

THICKNESS - From 1/32" to 3/16" and up. Typical is 1/16".

FULL SCALE



NO. 202 — OVAL SLOTS


1″ –

1″ — 34% open

MATERIALS - Aluminum, Brass, Copper, Bronze, Steel, Stainless Steel

FINISHES – Mirror Polish, Satin (brushed), Statuary Bronze, Chrome, Antique Brass, Paint, Nickel, Gunmetal. Other custom finishes available.

THICKNESS - From 1/32" to 3/16" and up. Typical is 1/16".

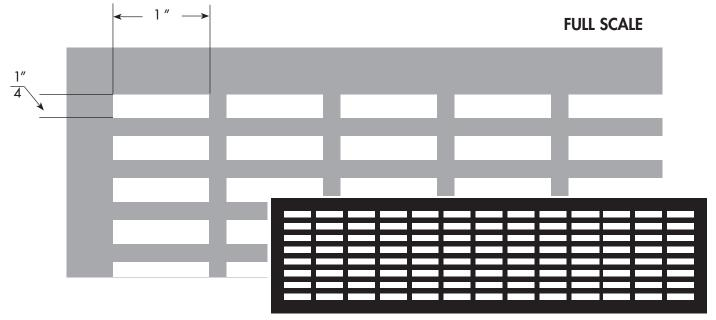


NO. 209 — STRAIGHT SLOTS

1/4" x 1" — 35% open 3/8" x 1" - 43% open MATERIALS - Aluminum, Brass, Copper, Bronze, Steel, Stainless Steel

FINISHES - Mirror Polish, Satin (brushed), Statuary Bronze, Chrome, Antique Brass, Paint, Nickel, Gunmetal. Other custom finishes available.

THICKNESS – From 1/32" to 3/16" and up. Typical is 1/16".

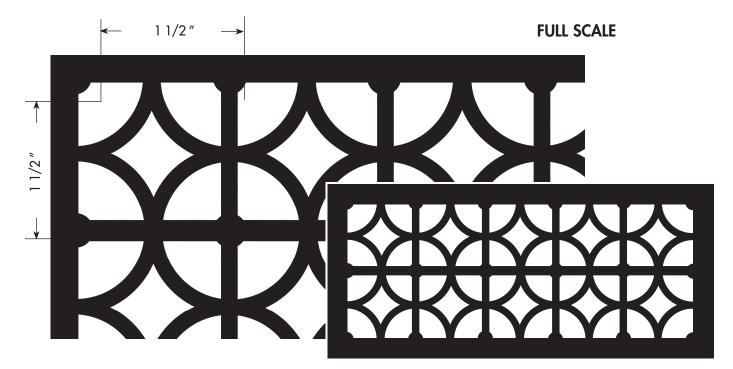


NO. 210 — CROSSED CIRCLE

MATERIALS - Aluminum, Brass, Copper, Bronze, Steel, Stainless Steel

1 1/2" — 55% open 2" — 55% open

FINISHES - Mirror Polish, Satin (brushed), Statuary Bronze, Chrome, Antique Brass, Paint, Nickel, Gunmetal. Other custom finishes available.




NO. 212 — ROUND CROSS

1/2" — 52% open

MATERIALS - Aluminum, Brass, Copper, Bronze, Steel, Stainless Steel

FINISHES - Mirror Polish, Satin (brushed), Statuary Bronze, Chrome, Antique Brass, Paint, Nickel, Gunmetal. Other custom finishes available. THICKNESS – From 1/32" to 3/16" and up. Typical is 1/16".



NO. 213 — FORMAL HOLE


All 23% open.

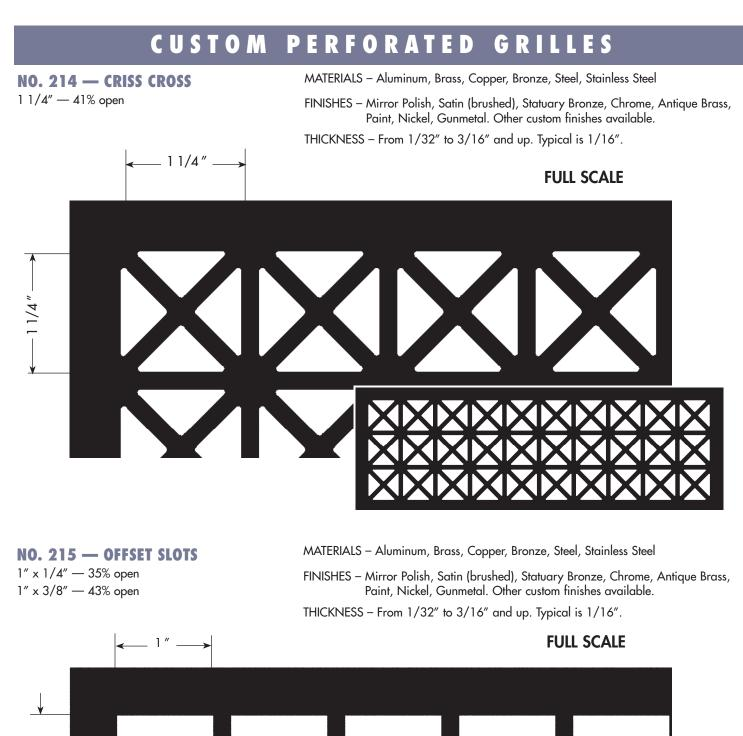
1/4" hole with 1/2" center, 3/8" hole with 3/4" center 1/2" hole with 1" center, 3/4" hole with 1 1/2" center Centers can be custom sized.

MATERIALS - Aluminum, Brass, Copper, Bronze, Steel, Stainless Steel

FINISHES – Mirror Polish, Satin (brushed), Statuary Bronze, Chrome, Antique Brass, Paint, Nickel, Gunmetal. Other custom finishes available.

THICKNESS - From 1/32" to 3/16" and up. Typical is 1/16".



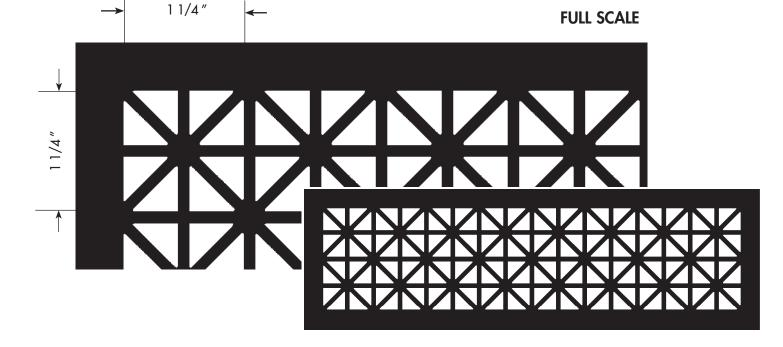


- 4 -

NO. 216 — CENTER RAY 1 1/4" x 1 1/4" — 39% open MATERIALS – Aluminum, Brass, Copper, Bronze, Steel, Stainless Steel

FINISHES – Mirror Polish, Satin (brushed), Statuary Bronze, Chrome, Antique Brass, Paint, Nickel, Gunmetal. Other custom finishes available.

THICKNESS - From 1/32" to 3/16" and up. Typical is 1/16".



NO. 217 — STAR

1/2" — 47% open

MATERIALS - Aluminum, Brass, Copper, Bronze, Steel, Stainless Steel

FINISHES – Mirror Polish, Satin (brushed), Statuary Bronze, Chrome, Antique Brass, Paint, Nickel, Gunmetal. Other custom finishes available.

THICKNESS – From 1/32" to 3/16" and up. Typical is 1/16".



NO. 219 — DIAMOND 1/2" — 64% open

MATERIALS - Aluminum, Brass, Copper, Bronze, Steel, Stainless Steel

FINISHES – Mirror Polish, Satin (brushed), Statuary Bronze, Chrome, Antique Brass, Paint, Nickel, Gunmetal. Other custom finishes available.

THICKNESS – From 1/32" to 3/16" and up. Typical is 1/16".




NO. 220 — CHECKERBOARD

- 3/8" 38% open
- 1/2" 38% open
- 3/4" 38% open
 - 1″ 38% open

MATERIALS - Aluminum, Brass, Copper, Bronze, Steel, Stainless Steel

FINISHES - Mirror Polish, Satin (brushed), Statuary Bronze, Chrome, Antique Brass, Paint, Nickel, Gunmetal. Other custom finishes available.

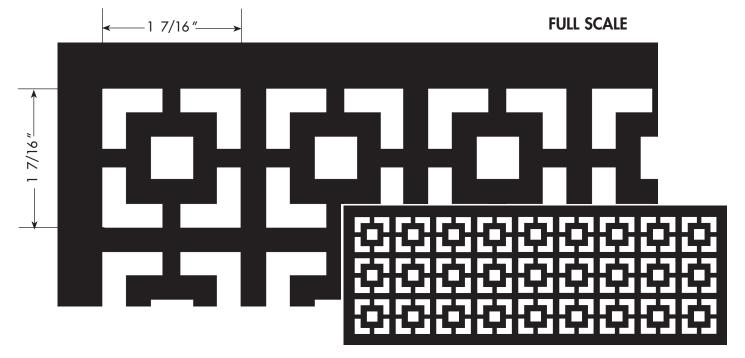
THICKNESS - From 1/32" to 3/16" and up. Typical is 1/16".



NO. 221 — SQUARE L 1 7/16" — 44% open 2" — 53% open MATERIALS - Aluminum, Brass, Copper, Bronze, Steel, Stainless Steel

FINISHES – Mirror Polish, Satin (brushed), Statuary Bronze, Chrome, Antique Brass, Paint, Nickel, Gunmetal. Other custom finishes available.

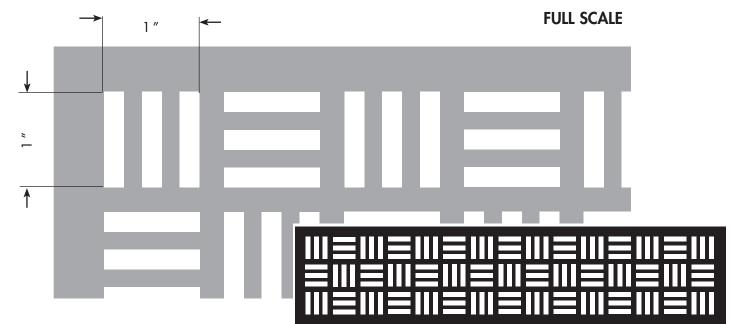
THICKNESS – From 1/32" to 3/16" and up. Typical is 1/16".



NO. 222 — CROSS WEAVE

1" x 1" — 38% open 3/4" x 3/4" — 35% open MATERIALS - Aluminum, Brass, Copper, Bronze, Steel, Stainless Steel

FINISHES – Mirror Polish, Satin (brushed), Statuary Bronze, Chrome, Antique Brass, Paint, Nickel, Gunmetal. Other custom finishes available.



CUSTOM GRILLES PERFORATED

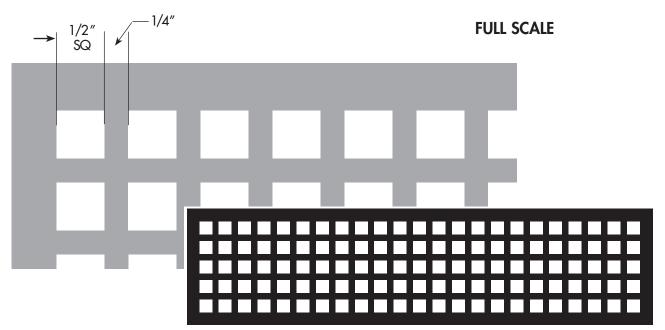
NO. 224 — SQUARE

1/4" with 3/8" bar — 38% open 1/2" with 1/4" bar — 45% open 3/4" with 1/4" bar — 56% open 1" with 1/4" bar — 64% open

MATERIALS – Aluminum, Brass, Copper, Bronze, Steel, Stainless Steel

FINISHES - Mirror Polish, Satin (brushed), Statuary Bronze, Chrome, Antique Brass, Paint, Nickel, Gunmetal. Other custom finishes available.

THICKNESS - From 1/32" to 3/16" and up. Typical is 1/16".

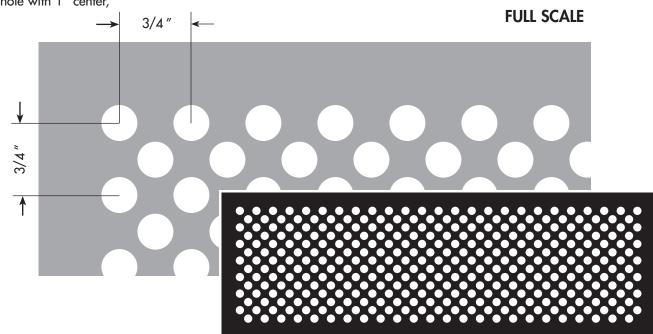


NO. 225 — OFFSET HOLE

All 23% open. 1/4" hole with 1/2" center, 3/8" hole with 3/4" center, 1/2" hole with 1" center,

MATERIALS - Aluminum, Brass, Copper, Bronze, Steel, Stainless Steel

FINISHES - Mirror Polish, Satin (brushed), Statuary Bronze, Chrome, Antique Brass, Paint, Nickel, Gunmetal. Other custom finishes available.




NO. 226 — SQUARE 45⁰

Available in 1/2" square — 45% open 3/4" square — 56% open 1" square — 64% open MATERIALS – Aluminum, Brass, Copper, Bronze, Steel, Stainless Steel

FINISHES – Mirror Polish, Satin (brushed), Statuary Bronze, Chrome, Antique Brass, Paint, Nickel, Gunmetal. Other custom finishes available.

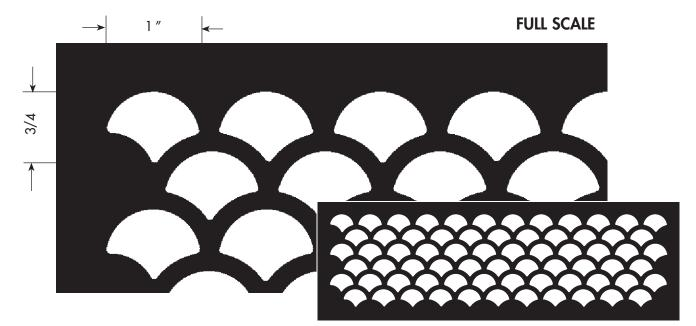
THICKNESS – From $1/32^{\prime\prime}$ to $3/16^{\prime\prime}$ and up. Typical is $1/16^{\prime\prime}.$



NO. 227 — SHELL

5/8" — 48% open 1" — 54% open 1 1/2" — 70% open MATERIALS - Aluminum, Brass, Copper, Bronze, Steel, Stainless Steel

FINISHES – Mirror Polish, Satin (brushed), Statuary Bronze, Chrome, Antique Brass, Paint, Nickel, Gunmetal. Other custom finishes available.



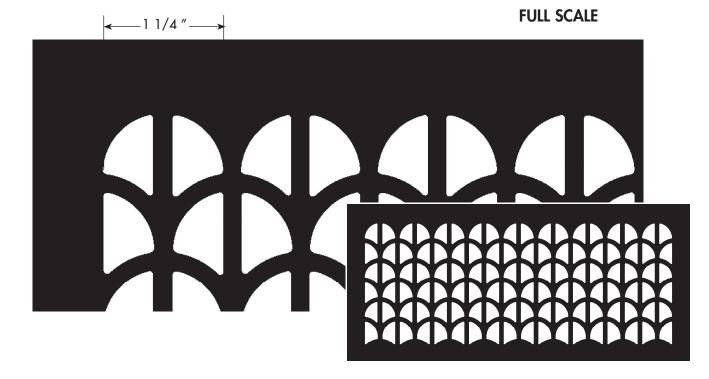
NO. 229— HALF SHELL 1 1/4" — 54% open

1 3/4" — 60% open

MATERIALS – Aluminum, Brass, Copper, Bronze, Steel, Stainless Steel

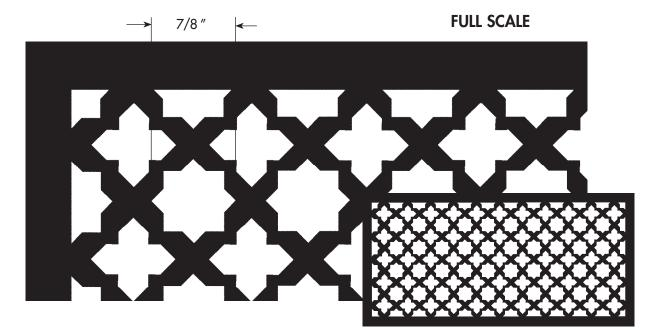
FINISHES – Mirror Polish, Satin (brushed), Statuary Bronze, Chrome, Antique Brass, Paint, Nickel, Gunmetal. Other custom finishes available.

THICKNESS – From 1/32" to 3/16" and up. Typical is 1/16".



NO. 250 — SQUARE AND CROSS 7/8" — 57% open MATERIALS - Aluminum, Brass, Copper, Bronze, Steel, Stainless Steel

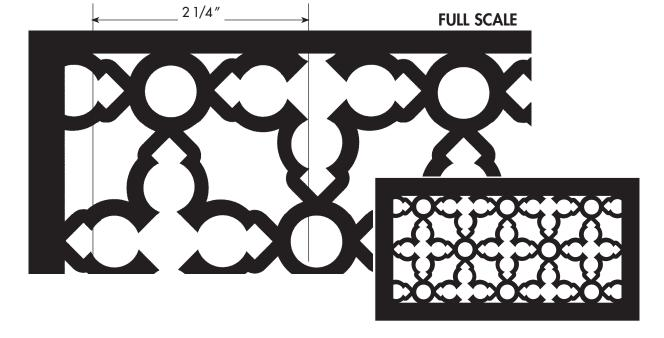
FINISHES – Mirror Polish, Satin (brushed), Statuary Bronze, Chrome, Antique Brass, Paint, Nickel, Gunmetal. Other custom finishes available.



NO. 251 — VICTORIAN

MATERIALS – Aluminum, Brass, Copper, Bronze, Steel, Stainless Steel FINISHES – Mirror Polish, Satin (brushed), Statuary Bronze, Chrome, Antique Brass, Paint, Nickel, Gunmetal. Other custom finishes available.

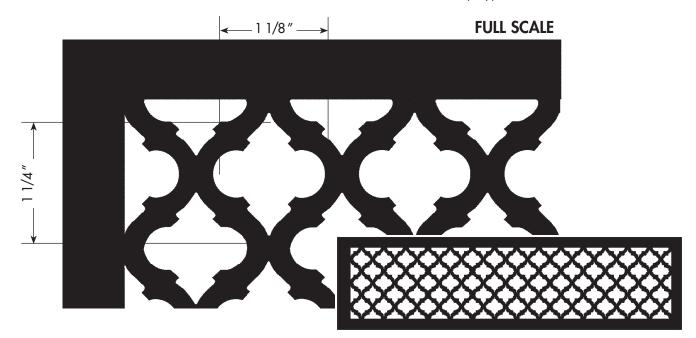
THICKNESS – From 1/32" to 3/16" and up. Typical is 1/16".



NO. 252 — FRENCH MOTIF 1 1/4" — 72% open

1 3/4" — 72% open

 MATERIALS – Aluminum, Brass, Copper, Bronze, Steel, Stainless Steel
FINISHES – Mirror Polish, Satin (brushed), Statuary Bronze, Chrome, Antique Brass, Paint, Nickel, Gunmetal. Other custom finishes available.
THICKNESS – From 1/32" to 3/16" and up. Typical is 1/16".



NO. 253 — SNOWFLAKE 1 1/8 " — 58% open


MATERIALS - Aluminum, Brass, Copper, Bronze, Steel, Stainless Steel

 FINISHES – Mirror Polish, Satin (brushed), Statuary Bronze, Chrome, Antique Brass, Paint, Nickel, Gunmetal. Other custom finishes available.
THICKNESS – From 1/32" to 3/16" and up. Typical is 1/16".

FULL SCALE



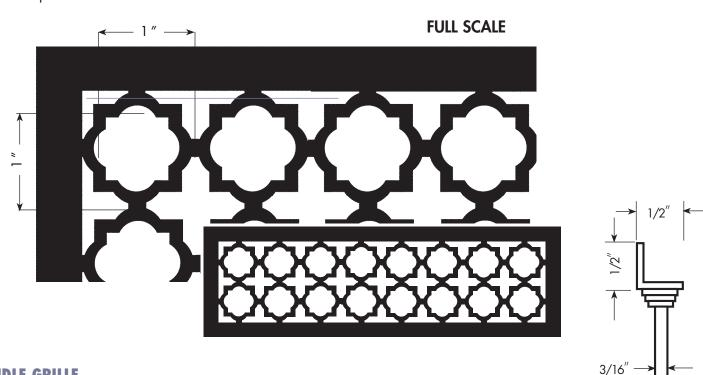
NO. 254 — BLOSSOM 7/8" — 54% open MATERIALS – Aluminum, Brass, Copper, Bronze, Steel, Stainless Steel
FINISHES – Mirror Polish, Satin (brushed), Statuary Bronze, Chrome, Antique Brass, Paint, Nickel, Gunmetal. Other custom finishes available.
THICKNESS – From 1/32" to 3/16" and up. Typical is 1/16".



NO. 255 — ITALIAN MOTIF


1 " — 75% open 1 1/2" — 75% open 2" — 75% open MATERIALS – Aluminum, Brass, Copper, Bronze, Steel, Stainless Steel
FINISHES – Mirror Polish, Satin (brushed), Statuary Bronze, Chrome, Antique Brass, Paint, Nickel, Gunmetal. Other custom finishes available.
THICKNESS – From 1/32" to 3/16" and up. Typical is 1/16".

> FULL SCALE TYPICAL SECTION 3/4 " BETWEEN SPINDLES ON CENTER



SPINDLE GRILLE

3/4" — 64% open



MATERIALS – Brass, Bronze,

FINISHES – Mirror Polish, Satin (brushed), Statuary Bronze, Chrome, Antique Brass, Paint, Nickel, Gunmetal. Other custom finishes available.

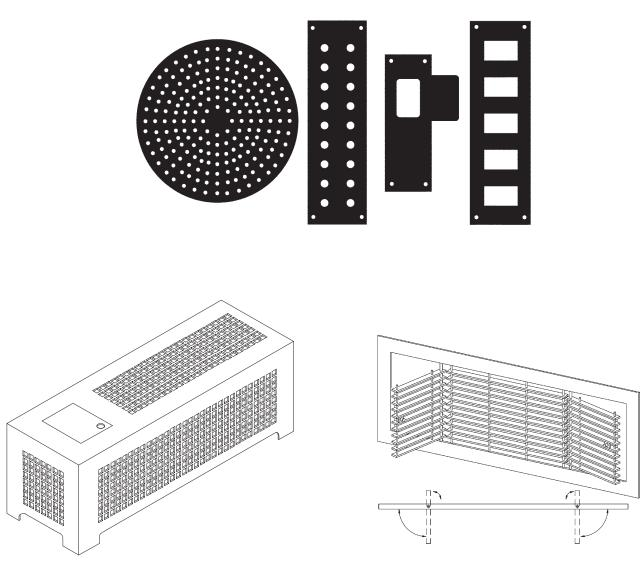
CUSTOM GRILLES, PLATES AND CABINETS

CUSTOM PLATES

MATERIALS - Aluminum, Brass, Copper, Bronze, Steel, Stainless Steel

FINISHES – Mirror Polish, Satin (brushed), Statuary Bronze, Chrome, Antique Brass, Paint, Nickel, Gunmetal. Other custom finishes available.

THICKNESS - From 1/32" to 3/16" and up. Typical is 1/16".



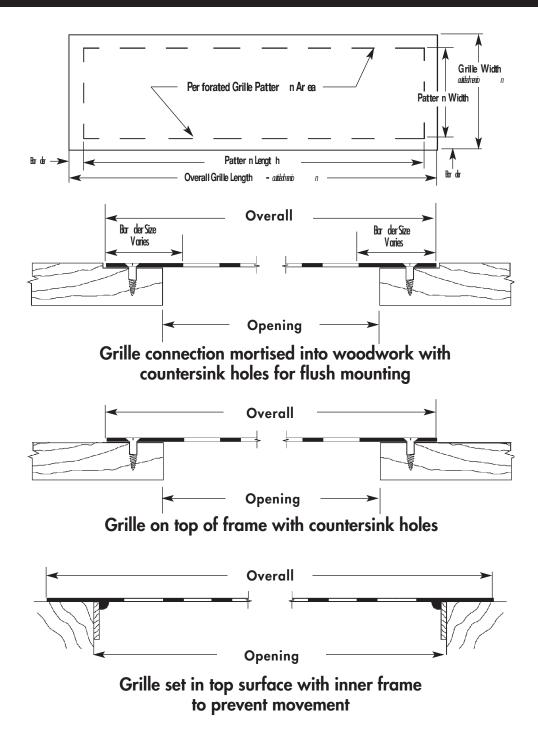
CUSTOM CABINET

BAR GRILLE WITH ACCESS

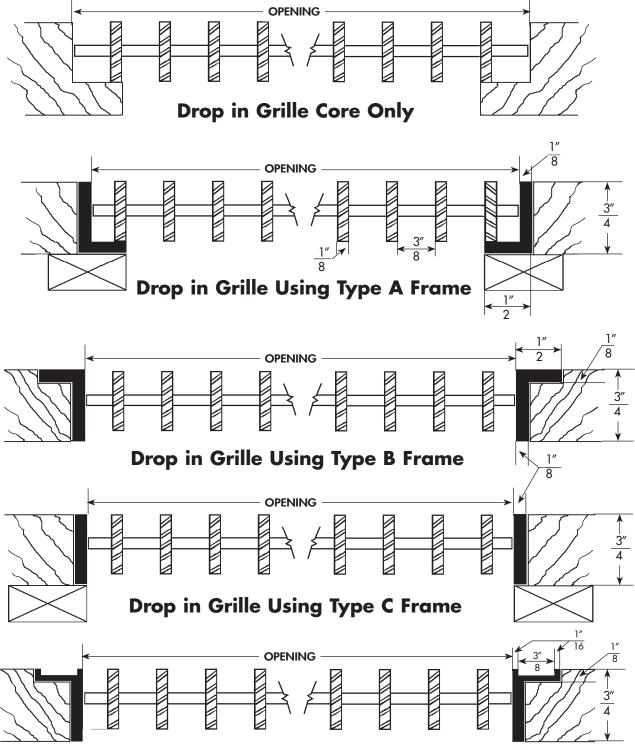
Wainlands will fabricate custom cabinets and grilles according to your specifications using our standard materials. MATERIALS – Aluminum, Brass, Copper, Bronze, Steel, Stainless Steel

FINISHES – Mirror Polish, Satin (brushed), Statuary Bronze, Chrome, Antique Brass, Paint, Nickel, Gunmetal. Other custom finishes available.

GRILLE DIMENSIONS & MOUNTING STYLES

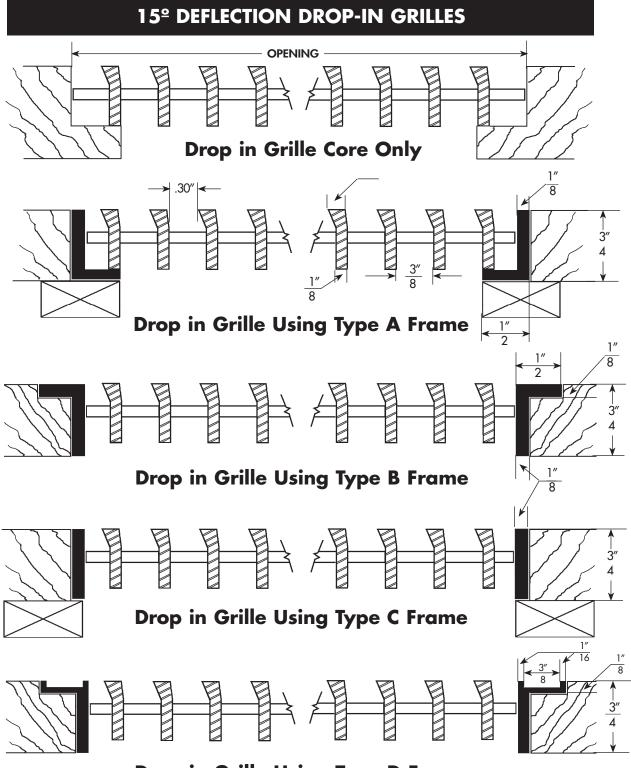


0° DEFLECTION DROP-IN GRILLES



Drop in Grille Using Type D Frame

MATERIALS – Aluminum, Brass, Copper, Bronze, Steel, Stainless Steel (3/4" x 3/4" A & B Frame)
FINISHES – Mirror Polish, Satin (brushed), Statuary Bronze, Chrome, Antique Brass, Paint, Nickel, Gunmetal. Other custom finishes available.

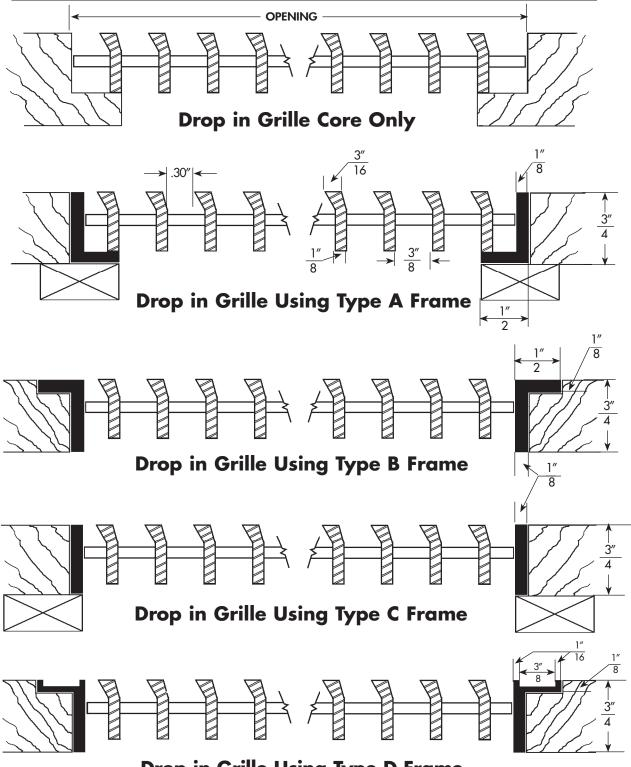


Drop in Grille Using Type D Frame

MATERIALS - Aluminum, Brass, Copper, Bronze

FINISHES – Mirror Polish, Satin (brushed), Statuary Bronze, Chrome, Antique Brass, Paint, Nickel, Gunmetal. Other custom finishes available.

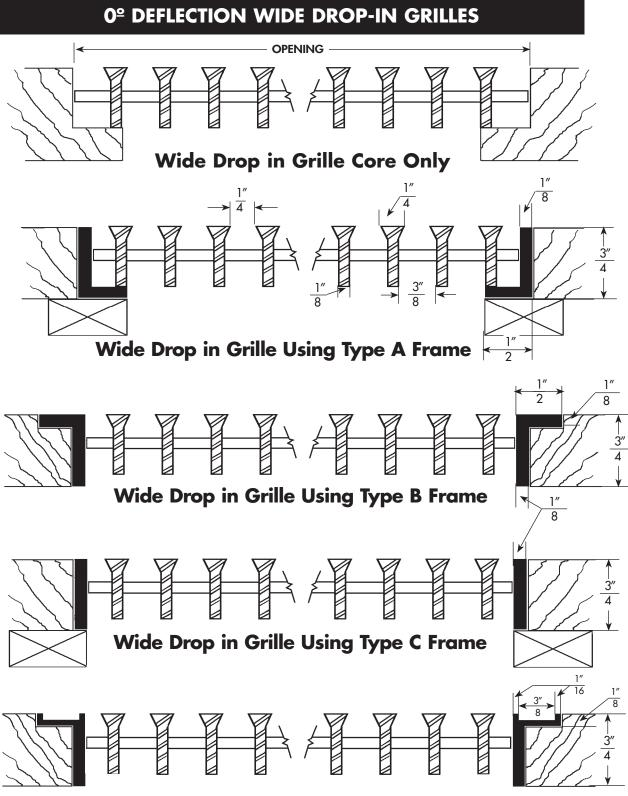
30º DEFLECTION DROP-IN GRILLES





MATERIALS - Aluminum, Brass, Copper, Bronze

FINISHES – Mirror Polish, Satin (brushed), Statuary Bronze, Chrome, Antique Brass, Paint, Nickel, Gunmetal. Other custom finishes available.






- MATERIALS Aluminum, Brass, Copper, Bronze
- FINISHES Mirror Polish, Satin (brushed), Statuary Bronze, Chrome, Antique Brass, Paint, Nickel, Gunmetal. Other custom finishes available.

CUSTOM WOVEN WIRE SCREEN

SQUARE WIRE SIZE	MESH SIZE OF SQUARE	SHAPE OF SQUARE
1/16″] ″	DIAMOND
1/16″]″	ALT. DIAMOND
1/16″	1/2″	DIAMOND
1/16″	3/4″	DIAMOND
3/32″	1 1/4″	DIAMOND
3/32″	1 1/2″	ALT. DIAMOND
3/32″	1 1/2″	DIAMOND



ORDER FORM WORK SHEET

PUNCHED GRILLE ORDER FORM

PATTERN NUMBER MATERIAL	FINISH QUANTITY
OVERALL SIZE OF GRILLE INCLUDING BORDER	THICKNESS
EXISTING HOLE OPENING SIZE	APPROXIMATE BORDER SIZE
PATTERN DIRECTION (NON-SYMMETRICAL PATTERNS ONLY)	SCREW HOLE LOCATION IN CORNERS OR SIDES OR BOTH

LINEAR BAR GRILLE ORDER FORM

CORE DEFLECTION (0 WIDE, 0, 15 OR 30 DEGREES)	FRAME STYLE (a,b,c,d, core only)	
MATERIAL	FINISH	QUANTITY
HOLE SIZE	DOOR SIZE & LOCATION	TYPICALLY DOOR IS 6 1/2"
BAR DIRECTION	SCREW HOLE LOCATION	IN CORNERS OR SIDES OR BOTH

• WAINLANDS STANDARD IN STOCK 15° BAR GRILLES

White powder aluminum with "B" frame style, 3/4" overlap. Sizes listed are for existing hole size. Overall dimensions are 1 1/2" larger than opening (3 1/2" X 24" will be 5" X 25 1/2" overall)

• IN STOCK SIZES (inches)

WIDTHS: 3 1/2, 4, 4 1/2, 5, 5 1/2, 6 LENGTHS (all widths): 24, 30, 36, 42, 48